#### KS2L Geography Place Knowledge RED FUNNEL Identifying Geographical Differences



### Discover the Differences! Comparing your area with Southampton Water

**Student Introduction** 


Education Destination

- Let's see how different your local area is compared with a busy port.
- On your ferry trip look out for human and physical geographical features!
- Work in small groups. Choose a name for your group and write it on all of your worksheets.

# Teaching resources by Education Destination Ltd.

Curriculum relevant materials supporting school trips to the Isle of Wight Book today with Education Destination and get full access to **this** and **hundreds more** quality resources

#### www.edudest.uk



#### 107131

Look at the **Physical** and **Human** features of your local area map. <u>List</u> some of the main ones in the table below:

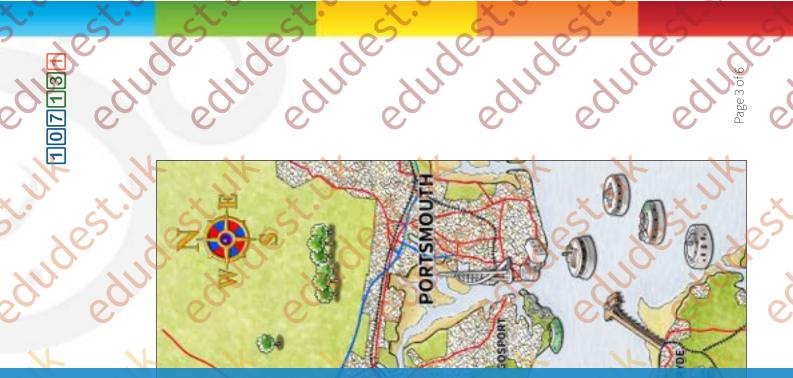


# Teaching resources by Education Destination Ltd.

Curriculum relevant materials supporting school trips to the Isle of Wight Book today with Education Destination and get full access to **this** and **hundreds more** quality resources

Which features do you find the most of? www.edudest.uk

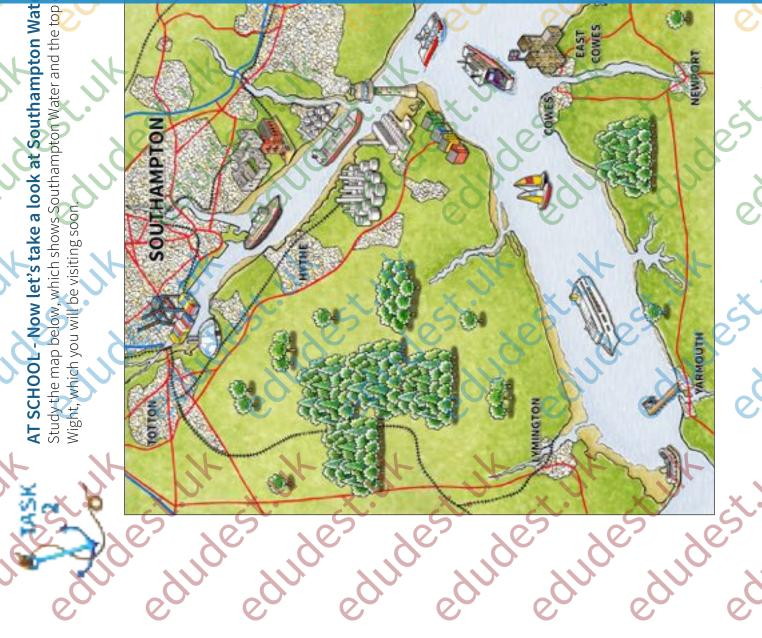




# Teaching resources by Education Destination Ltd.

Curriculum relevant materials supporting school trips to the Isle of Wight Book today with Education Destination and get full access to **this** and **hundreds more** quality resources

www.edudest.uk




#### 10713

R.S.

edudest

Look at the Physical and Human features on the SOUTHAMPTON WATER map. List some of the main ones in the table below:



# Teaching resources by Education Destination Ltd.

Curriculum relevant materials supporting school trips to the Isle of Wight Book today with Education Destination and get full access to this and hundreds more quality resources

www.edudest.uk

, 2110

10

e.d1

Why do you think there are so many of them?

edudest edudes edudes edudes edudes Discuss your findings with the whole class before you take your trip to the Isle of Wight.

#### 107131

#### ON THE FERRY - Let's spot some Human & Physical Features!

During your ferry crossing, work with your group to spot the following Human and Physical features. If you see any, put a tick in the box under "Southampton Water".

#### If you see any features that are not on this list, add them at the end!

•	PHYSICAL FEATURE	Southampton Water	Your Local Area		Southampton Water	Your Local Area	S
	<b>Rivers</b> that run into larger rivers or the sea	JON 2	NO	<b>Residential Buildings</b> Houses, blocks of flats	YUG	200	
	Sea This is all around the whole of the UK		0	Industrial Buildings Factories, offices		¢,	9
	Marches			Tourism Buildings			

# Teaching resources by Education Destination Ltd.

Islands Curriculum relevant materials supporting school trips to the Isle of Wight

Book today with Education Destination and get full access to this and hundreds more quality resources

	www.edu	udest.uk			
Can be sandy or stony	6	Motorways, roads, railways, airports, harbours	2	e	C
<b>Cliffs</b> Made of rock, soil or chalk	34	<b>Farms</b> Farm houses, barns, stables, farmland, animals	1	K	
Mudflats Soft, wet and only visible at low tide	· Les	Communication Masts, power lines			Š
Hills Smaller than mountains!		<b>Shopping</b> Supermarkets, shops, take- aways, cafes	2110	dul	
Forests & Woods Full of trees and shrubs	L V	Leisure & Entertainment Sports clubs, cinemas, theatres, museums			
Wasteland Often full of weeds, rubbish and ruined buildings	J' X	<b>Services</b> Schools, hospitals, fire stations, churches, coastguard		X.JI	Š
de l'ale l'ale	J'de'	ude ude	1 Joe	Jul C	
eo eo e			20	e o s	e
	X .	te te	4	K	
KEEP THIS SHEET SAFE as you will need it Write your group's name here:	: back at schoc		r. Se.		5

BACK AT SCHOOL - Time to do some comparisons... You will need the tick sheet you took on the ferry with you.

Using a different coloured pen or pencil, now tick the Human and Physical features that you have in your own Local Area. Answer the following:

107

, dest

11des

Write down in your own words which features are special to your own Local Area?

# Teaching resources by Education Destination Ltd.

Curriculum relevant materials supporting school trips to the Isle of Wight Book today with Education Destination and get full access to **this** and **hundreds more** quality resources

www.edudest.uk

Why do you think the two areas are different from one another?

Original content ©2015 Education Destination www.educationdestination.co.uk Logo provided by Red Funnel Ferries. Images used under licence.